Notes

- 1. Savar has a habit of updating his missions, usually making significant differences each time. If you have a previous version other than v_3 (only v 3.0 is available for download from the main hosting sites) you will find significant changes from the walkthrough below.
- 2. This is based on the original mission from T3 so you will notice a few secret areas from that OM that have been closed off in this mission.
- **3.** This is the First part of the Keeper Series.

Opening Objectives

- # Find the Book of Shadows.
- # Find the Killer's Dagger.
- # Find the Killer's Medallion.
- # Find the Pagan Artefact.
- # When you finish everything, hurry back to the hotel.

Hidden Objectives

- # Find Robert's key.
- # Check out information about the Killer.
- # Find the Stone of Destiny.

Walkthrough

Finding you way around the map is not difficult. Finding all the loot and completing all the objective is. First frob the notice on the wall behind the man sitting on the bench opposite the pub.

New Objective: Check out information about the Killer.



Next head into the next area, (through the archway to the right of Saint Ludovicus Chapel), turn first left through an archway and enter the house to the south of the well (guard standing to right of door), this is Robert's house.





Next head over to the house in the SW corner of the fountain area and frob the scroll in the porch window. This is Lord Slavar's house, Robert's uncle.


New Objective: Find Robert's key.




In Robert's house you will find a key on the shelf above the desk in the side room off the dining room, in this room you'll also find a couple of crates by the door.

Objective Complete: Find Robert's key.

Grab one and place it on top of the barrel (SE corner) in the dining room and mantle up onto the rafters where you'll find a lever on the north wall which opens a door at the top of the stairs revealing a secret room, but the door is on a timer so jump down quickly to get into the secret room before the door shuts again.

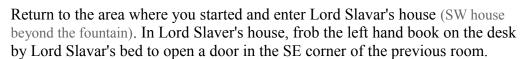




In Robert's secret room collect from the safe a dagger.

Objective Complete: Find the Killer's Dagger.

To get back out this room frob the right hand book on the desk.



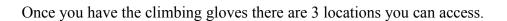


Book Secret room

In Lord Slaver's secret room frob the scroll on the desk

New Objective: Find the Stone of Destiny.

You should by now have enough goods to sell to afford the climbing gloves, so head to Gloomy lane (via archway NW of market stall) where you will find both your Fence and the Weapons Store, the climbing gloves will cost you 2000g.



In Gloomy Lane mantle up onto the wooden shelter to the left of the entrance archway then climb the stone wall to get to the top of the sloping roof to get to the Pagan's room above the archway.

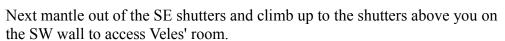


Pagan room

Gloomy lane

In the Pagan's room collect the green gem from the cabinet.

Objective Complete: Find the Pagan Artefact.







In Veles' room collect the crystal out of the basket.

Objective Complete: Find the Stone of Destiny.

Make sure you collect the health potion whilst in Veles' room as you will lose some life as you mantle back out of the shutters, try to land on the wooden beam below the shutters in order to reduce your health lose to a minimum.

On the south side of the map frob the note in the window of Pavelock prison.

Objective complete: Check out information about the Killer.

Then use the ladder hidden in the bushes to the left (east) of Pavelock prison to find a pit containing a zombie.



Collect from the SE corner the Killer's Medallion.

Objective complete: Find the Killer's Medallion.



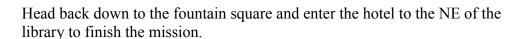
Head back to the original fountain square and climb the wall of the library from the steps to get up to the Enforcer's rooms.




In the Enforcers room there is a chest key on the lower shelf of the unit in the NE corner, but it's not easy to frob.

Then collect the book from the chest in the SW corner (chest can also be picked open).

Objective complete: Find the Book of Shadows.











Key Locations				
Lady Elizabeth's Residence	on woman in pub			
Robert's key	on the shelf in Robert's office			
Enforcer's chest key (can be picked open)	in small cabinet in north corner			

The Keeper by		Savar			Lootlist	
Area	Location		Position	Loot	Value	Total
Chapel			table	copper coins	25	2
⊃ub			woman	purse	25	50
4			SE table	fine wine	100	150
•	store room beh	nind bar	SW corner	Guard's plonk	150	300
Stall	by armorer sho	op	on stall	2 gold coin	150	450
Vell	north of Robert's house		in bucket	copper ring	25	47
Robert's ho.	dining room		table	silver knife	50	52
	bedroom		SE drawers	silver mirror	125	650
	u		NW drawers	gold goblet	75	72
•	u		chest	gold goblet	75	800
" secret room " "	u		u	copper goblet	25	82
	secret room		drawers	gold c/stick	75	900
	ii.		desk	copper bracelet	75	975
	ii.		safe	Killer's dagger	100	1075
Dock gate	SE corner		behind tree	ruby	125	1200
•	ladder hidden i	n bushes	in corner	Killer's Medallion	150	1350
Morgue	lobby		table	copper goblet	25	1375
" or " fu	office		bookcase	rare book	100	147
	u		desk	copper c/stick	25	1500
	furnace room		on table	surgical kit	100	1600
	long corridor		NE bookcase	silver ring	50	1650
	locked tomb ro	om	on tomb	Effigy St Edgar	50	1700
Gloomy lane	behind cart		in bush	gold urn	175	187
Pagan's room	above entrance	e archway	cabinet	Pagan artefact	350	222
_ord Slavar Ho.	middle room (s	mall bedroom)	bookcase	gold c/stick	75	2300
ш ш	library		west bookcase	gold bracelet	125	242
	u		north bookcase	2 gold goblet	150	2575
	u		on top bookcase	cat statuette	100	2675
	basement	desk	jewel box	2 gold nugget	300	2975
	u	u	"	3 diamond	450	342
•	ii.	"	· ·	2 ruby	250	3675
	ii.	"	· ·	2 jade	200	387
	"	u	lower shelf	Wand	200	407
	u u	side room	child's tomb	ruby necklace	75	4150
Enforcer's rooms	flat roof			Nereid telescope	100	4250
u	NE corner		cabinet	fine wine	100	4350
			chest	Book of Shadows	100	4450
/eles room			chest	Stone of Destiny	50	4500
Special Loot			•	Total Loot Availabl	e 100%	450